TFP-12144 LOOP ANALOG ADDRESSABLE FIRE ALARM PANEL,



EN-54-2



TFP-1214 Series panel is a consumer and technician friendly fire Alarm panel with analog address Designed for Harsh Environments. Each Teknim Panel can flawlessly communicate between detectors and end-units at long distanced using FLASHLINK loop communication protocol developed by Teknim engineers. It also enables networking up to 16 panels via TdNET protocol and TFC-1208 network module developed genuinely. Thus, it can be operated as a single panel constituted of 16 panels and 8.128 end units.

LCD graphic display on TFP-1214 Panels enables easy and quick viewing, understanding, interruption of errors and warnings and overall system use. Entire configuration and system design can be easily performed from the panel or using any computer via TFY-1000 configuration software supplied with the panel. Furthermore, all panel settings

can be changed over internet using TCP/IP connection included in standard panel structure.

TFP-12XX series panels are designed in accordance with European Community standards.



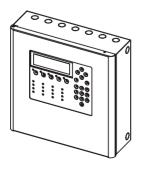


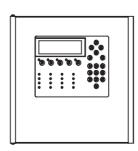


GENERAL SPECIFICATIONS

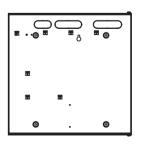
- EN 54-2 and EN 54-4 Certified
- Technician and user friendly; easy installation, programming and operation specifications
- 4 Loop capacity, (Extension to 2 Loops via TFC-1201 Loop Board)
- Cable distance up to 2,5 Km per loop
- 127 device addressing capacity on each loop
- 72 zones that can be individually programmed
- Up to 8.128 addressed devices and 1.152 zones by network structure (Using optional TFC-1208 Network module)
- Easy to read, 240*64 wide LCD graphic display and user-friendly interface
- Display screen customizable with company logo, contact information, images, etc.
- Network structure that can be extended up to 16 panels and operate as a single system via RS-485 based TdNET
- communication protocol developed specifically by Teknim engineers (using optional TFC-1208 Network Module)
- Same level of accessibility and command sending to all panels via peer-to-peer communication network
- Uninterrupted and reliable data communication between loop card and end-units over power line thanks to FlashLink communication protocol developed by Teknim
- Advanced panel programming and user-friendly system configuration via TFY-1000 software installed on a computer to be connected to panel over TCP/IP Ethernet (LAN/WAN).
- Graphic monitoring of 1 panel or a networked up to 16 panels as a single system on a map as well as managing some of the features such as evacuation, reset, siren/buzzer silence via TFY-2000 Monitoring Software developed by Teknim software engineers.
- Remote panel monitoring and management via TFP-1240/TFP-1245 REPEATER PANEL connection

- Storing up to 12.000 events of alarms, errors and warnings with time-stamp on the memory.
- Exact identification of possible disconnection points on the line via bi-directional, smart loop control feature.
- In case a device on a loop is removed and reconnected on the line, missing device warning is quickly and automatically reset without further action on the panel.
- 2x independent and delay monitored siren output. Connection up to 50 sirens without external supply. (If used with Teknim TFS-3192 siren).
- Detailed viewing of voltage/current information of panel and loop on the graphic LCD display of panel
- Night/day operation mode that can be programmed automatically or by user for alarm verification
- Siren delay time individually programmable for each zone
- Automatic Alarm of devices connected to the system, informing and prompting user via LCD screen, enabling easy inclusion of devices into the system
- Supports Class A and Class B connections, thus new devices can be easily included in the loop via star connection in mandatory cases required for the Project
- Multiple language support









TFP-1214 4 LOOP ANALOG ADDRESSABLE FIRE ALARM PANEL TECHNICAL SPECIFICATIONS

General	
Standard	EN54-2/4
Ethernet (TCP/IP)	YES
Multi Language Support	Turkish – English
Display	240x64 Graphic Screen
Programming	From the panel and via Teknim Configuration Software
Loop Information	

Loop Information	
Loops	4
Maximum Loop	4
Number of Devices per Loop	127
Number of Zones	72
Loop Voltage	32V
Cable Type and Distance	J-Y(St)YLg 1000 mt 0,8mm cross section (@250 mA) 2000 mt 0,8mm cross section (@75 mA) 2000 mt 1,5mm² cross section (@250 mA) 2500 mt 2mm² cross section (@250 mA)

Network	
TdNET Protocol	Yes
Maximum Panel	16 (With TFC-1208 Network Module)

Mechanics	
Dimensions (mm)	385 x 380 x 130 mm
Body material and color	Metal - Light Grey and Red
Weight	6,5Kg (Without Battery)

Environmental	
Operating Temperature	-10°C ~ 55°C
Humidity	95% RH
Protection Class	IP30

Power	
Operating Voltage	230 / 110 VAC (+%10 / -%15)
Operating Frequency	50 / 60 Hz (±%5)
Power Fuse	6A
Power Cable Type	3 x 1,5mm²
Backup Battery	2 x 12V, 7Ah 2 x 12V, 12Ah
lmin	130 mA
lmaxA	1A
ImaxB	1,5A

Outputs	
Number of Monitored Siren Outputs	2
Siren Fuse	500 mA
Siren EOL Resistance	4Κ7Ω
General Error Relay	1X NC/NO Dry Contact, 30V 2Ah
Fire Relay	1X NC/NO Dry Contact, 30V 2Ah
AUX	1X 24VDC
AUX Fuse	500mA